

Sheath Removal for AccuRiser™ Rollable Ribbon Cable

Contents	Section
General	1
Required Tools	2
End Prep Sheath Removal	3

1. General

1.1 The following procedure describes sheath removal for OFS AccuRiser[™] Rollable Ribbon optical fiber cable.

1.2 AccuRiser Rollable Ribbon cable was specially designed to offer high fiber density in a compact, flexible cable design. This compact cable features rollable ribbons – OFS' newest optical fiber ribbon design. These ribbons enable highly efficient mass-fusion ribbon splicing and easy individual fiber breakout. This ribbon design may also be "rolled" and easily routed in fiber storage trays.


2. Required Tools

The following tools and materials are recommended for use in the sheath removal procedure.

- Cable sheath knife
- Scissors
- Diagonal cutters
- Pliers
- Tape measure
- Jonard JIC-4366 Cable Slit & Ring Tool
- Gloves and safety glasses

3. End Prep Sheath Removal

3.1 Consult the closure instructions to determine the length of cable jacket that must be removed. Measure and mark the cable at the appropriate stripping length.



3.2 Ring cut cable at recommended length.



3.3 Ring cut the cable a second time about 4 inches from the cable end.




3.4 Cut two parallel slits in the jacket between the outer ring cut and the end of the cable. The slits should be approximately 180° apart.



3.5 Remove the 4-inch section of cable sheath to expose the rip cord.



3.6 Wrap the rip cord around the pliers and pull the rip cord through the outer jacket to the inner ring cut.




3.7 Hold the strength members together with the core tube and pull the outer jacket to remove it from the cable.



3.8 Cut off the strength members to recommended length.



3.9 Ring cut the core tube to recommended length. Remove the core tube to expose the rollable ribbons.



For additional information please contact your sales representative. You can also visit our website at www.ofsoptics.com or call 1-888-FIBERHELP (1-888-342-3743) from inside the USA or 1-770-798-5555 from outside the USA.

AccuRiser is a trademark of OFS FITEL, LLC.

OFS reserves the right to make changes to the document at any time without notice. This document is for informational purposes only and is not intended to modify or supplement any OFS warranties or specifications relating to any of its products or services. OFS makes no warranty or representation with respect to the non-OFS products or non-OFS companies mentioned in this document.

Copyright © 2019 OFS FITEL, LLC. All rights reserved, printed in USA.